



# **SYMBOLS AND FINISHES LEGEND**

#### **SYMBOLS**



= SHELF SAFELY LOCKED DURING TRANSPORTATION AND AT HOME.



= ANTI-TURNOVER LOCKING SYSTEM



= NORMS / PATENTS



= PHILLIPS / POZIDRIV



= WITH BUFFER



= PART NO.



= BLADE SLOT



= WITH MAGNET



= PCS. PER PACKAGE



= COMBI SLOT



= NEWTON



= CAPACITY LOADING



= HEXALOBULAR SOCKET

= HEXAGONAL SOCKET



= FRICTION



= WOOD / GLASS THICKNESS



= COUNTERSUNK HEAD



= AUTOMATIC



= HOLE DIAMETER



= PAN HEAD



= DROP DOWN



= DIAMETER



= FLANGE HEAD



= LENGTH



= FLAT HEAD



= STANDARD HINGE



= HEIGHT



= TRILOBULAR SCREW



= KIMANA HINGE



= RIGHT VERSION



= SELF-TAPPING SCREW



= FLAP HINGE



= LEFT VERSION



= EURO THREAD



= WITH SPRING



= SETTING CODE



= METRIC THREAD



= WITHOUT SPRING



= PCS. PER PAD



= PRE-INSERTED SCREW



= REVERSED SPRING



= CUT ON REQUEST



= PRE-INSERTED SCREW AND SPREADING BUSH



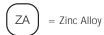
= SELF ADHESIVE



= WITH FLANGE

NOTE: Printing errors and omissions may exist despite our best efforts to ensure accurancy. We reserve the right to alter specifications without notice.

### **MATERIALS**





HSS = High Speed Steel

ABS = Acrylonitrile
Butadiene
Styrene

ZAnk = Nickel-plated Zinc Alloy STzk = Zinc-plated Steel  $\left( AL \right) = Aluminium$ 

(WD) = Wood

EVA) = Ethylene Vinyl Acetate

EP = ENGINEERING PLASTIC

+ EP = other engineering plastic available on request

SR = SOFT RUBBER + (SF

+ (SR) = other soft rubber available on request

EPn = Natural Engineering Plastic

EPc = Clear Engineering Plastic

SRn = Natural Soft Rubber

(EPw) = White Engineering Plastic

EPg = Grey Engineering Plastic

(SRw) = White Soft Rubber

EPwg = Water Green Engineering Plastic

EPa = Anthracite Engineering Plastic

SRb = Black Soft Rubber



## **FINISHES**




#### = OTHER FINISHES AVAILABLE ON REQUEST

PART NO.	FINISHES	PART NO.	FINISHES	PART NO.	FINISHES
00	Insignificant finish	IF	Middle Grey	RO	Red
AA	Natural	IJ	Light Grey	UT	T-Met 9007
AB	White	IL	Grey 20	UZ	T-Met
AE	White 9010	IN	Grey met. 26	WA	Bronzed
EA	Black	JB	Bright Aluminium	WI	Burnished
EC	Matt Black	JC	Aluminium - Chrome	XD	Satin-finished Steel
EE	Anthracite	JD	Matt Aluminium	YA	Nickel-plated
EW	Grey 9007	JE	Satin-finished Aluminium	YB	Bright Nickel-plated
FU	Gunmetal	JF	Aluminium - Brass	YC	Matt Nickel-plated
FV	Gunmetal V52	JG	Aluminium 5	YD	Satin-finished Nickel-plated
GR	Raw	JL	Aluminium PE 11	YQ	Black Nickel
НА	Brass-Plated	JM	Aluminium RAL 9006	<b>Z</b> 9	Black Zinc
нн	Tropicalized	КА	Chrome	ZA	Zinc alloy
HL	Raw Brass	КВ	Bright Chrome	ZN	Zinc-plated
НХ	Graphite	кс	Matt Chrome	ZQ	Bright Gold
IA	Grey	LD	Brown 8019	ZY	Titanum
IB	Metallic Grey	NN	Metallic Beige	ZZ	Clear

# **KALABRONE MINI**



#### **KALABRONE MINI**



KALABRONE MINI is a shelf support with a minimal squared shape for free-standing shelves. Boasting a captivating design, it perfectly meets the actual market demands.

It is suitable for shelves from 5 to 10 mm thick. KALABRONE MINI comes with a vertical adjustment through the oval hole positioned on the upper

5-10 mm

Glass shelves

Shelf is clamped between a layer of white soft rubber on both the lower and upper side

(coloured parts).

6 kg for each shelf support for shelf 150 mm deep



10 max.



The soft element made of engineering plastic positioned on the upper and the lower bracket guarantees a perfect adhesion to the shelf, thus avoiding that the shelf is accidentally removed.

BRACKET ALIGNMENT

#### INSTALLATION AND ADJUSTMENTS

#### WOOD PANEL



Recommended fixing countersunk screw type - head  $\emptyset$  5 mm max.

SHELF LOCKING

cross PZ2

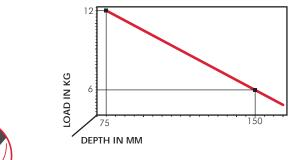
## SOLID AND PLASTERBOARD



- It is the responsibility of the customer:
- to ensure that the wall is of a suitable quality to hold the shelf fixing in place.
- to use the proper hardware fittings according to the construction of the wall.

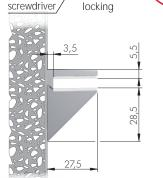
For more specific information, please refer to the WARNINGS section at the end of the catalogue.

#### COMBINATION SHELF LOAD AND SHELF DEPTH (The figures refer to 1 shelf support)





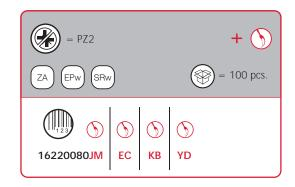
each shelf support



shelf



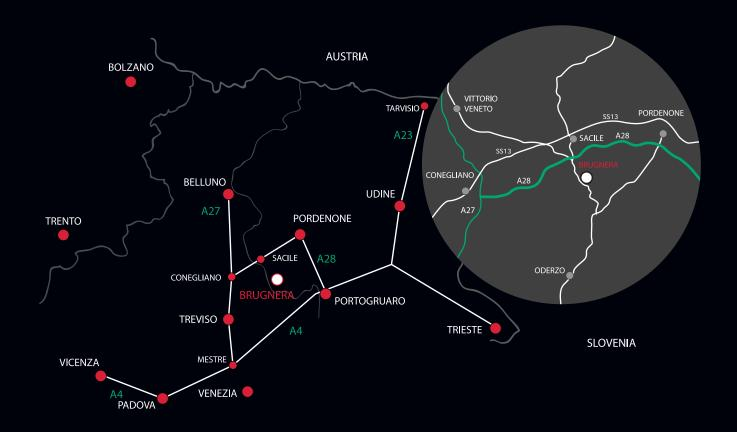




Note: KALABRONE MINI is supplied individually bagged with fitting guide.

# **KALABRONE MINI**

WOOD AND GLASS SHELVING SYSTEMS





www.italianaferramenta.it